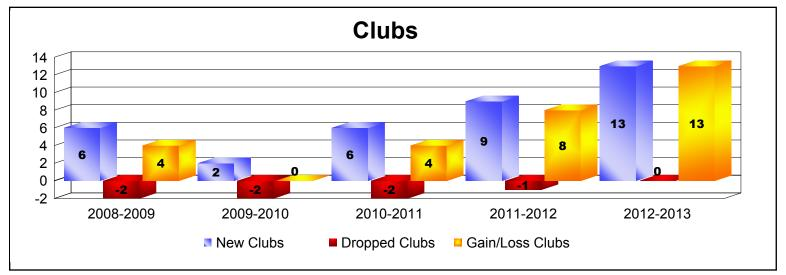
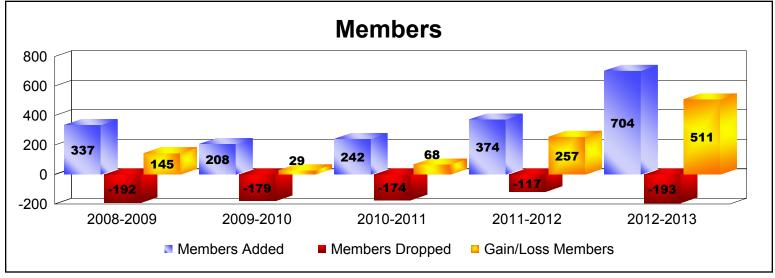
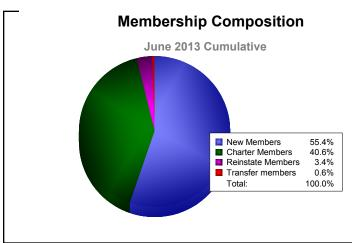
District 404 A2

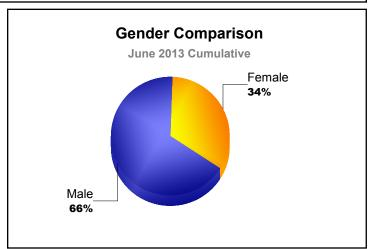
As of June 2013 Cumulative

Year	New Clubs	Dropped Clubs	Gain/ Loss Clubs	New Members	Charter Members	Reinstate Members	Transfer Members	Total Member Added	Total Members Dropped	Gain/ Loss Members
2008-2009	6	-2	4	166	155	16	0	337	-192	145
2009-2010	2	-2	0	125	46	37	0	208	-179	29
2010-2011	6	-2	4	96	124	22	0	242	-174	68
2011-2012	9	-1	8	133	193	46	2	374	-117	257
2012-2013	13	0	13	390	286	24	4	704	-193	511
Average	7	-1	6	182	161	29	1	373	-171	202









MBR0065 Page 1 of 1 9/12/2013 11:20:51AM